



**Crowd Barriers** 

#### **Crowd Barriers**

TOMCAT's modular crowd barrier systems are designed with both sides of the barrier in mind.

People are the lifeblood of the entertainment business. The more people that come to your event, the happier you are, and the more successful your event will be. But when you have a larger amount of attendees, you have an increased need for tools that help you organize, segregate, block and contain. Enter the TOMCAT modular crowd barrier system.

TOMCAT has a large array of barriers that have been designed with both you and event attendees in mind. TOMCAT knows that people on both sides of the barrier must be offered comfort, convenience, safety and security.

All of TOMCAT's crowd barriers are made from aluminum, a durable, corrosion resistant and easily recyclable material, and are designed to be foldable for ease of transportation and storage.





| Straight, Curved and Corner Sections | 4  |
|--------------------------------------|----|
| Gates and Checkpoints                | 22 |
| Carts                                | 30 |
| Our Brands                           | 35 |

### Straight, Curved and Corner Sections

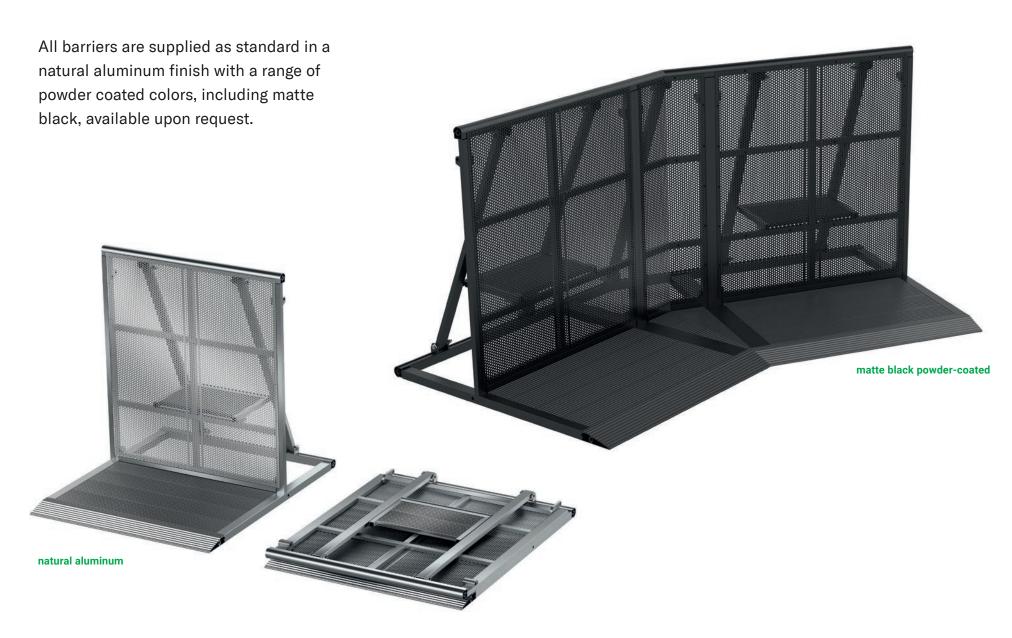
TOMCAT's wide range of straight, curved and corner barrier sections make even the most complex layouts easy to complete.





### Straight, Curved and Corner Sections









# **Modularity**Ready-Made Solutions

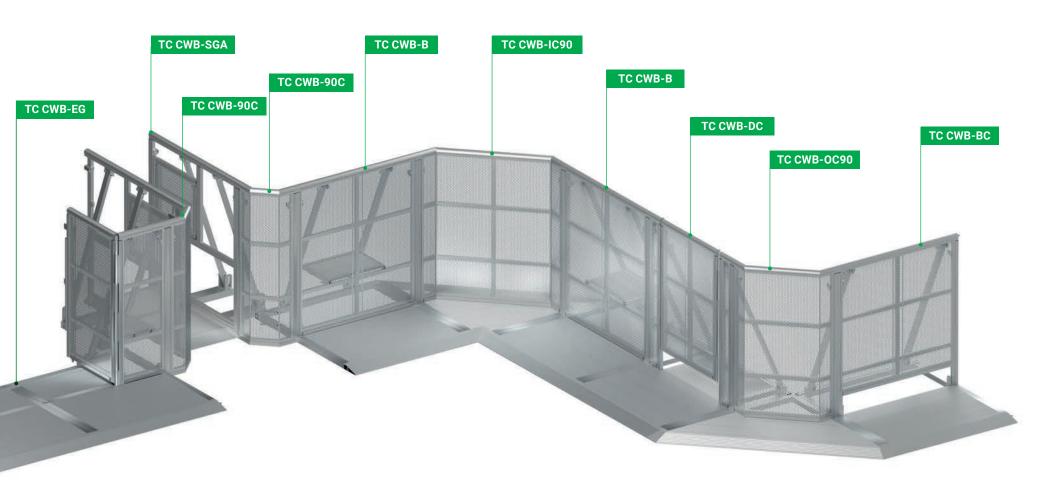
TOMCAT's wide range of crowd barrier modules allows an almost infinite number of design and usage options.





### Straight, Curved and Corner Sections



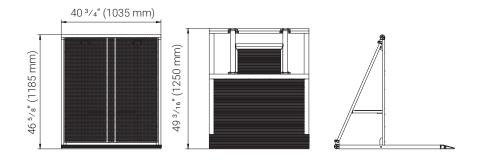




#### **Standard Module**

The backbone of our crowd barrier system, the standard module folds flat, can be stacked on our carts for ease of transport and storage, and measures 40<sup>3</sup>/<sub>4</sub>" in width.





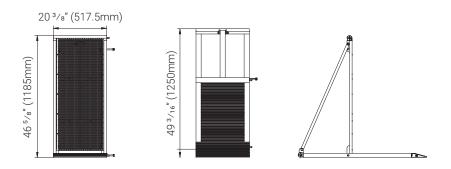
| Standard Module |  |
|-----------------|--|
| Code            | TC CWB-B   |
| Material        | Aluminum alloy EN AW-6082 T6   |
| Dimensions      | 40 <sup>3</sup> / <sub>4</sub> " (1035 mm) wide x 49 <sup>3</sup> / <sub>16</sub> " (1250 mm) deep x 46 <sup>5</sup> / <sub>8</sub> " (1185 mm) tall |
| Weight          | 88.7 lbs. (40.3 kg)  |
| Connection kit  | Included   |



#### **Standard Half Module**

A half width barrier, measuring 20 \(^3\)/8" wide, for when more accurate sizing and spacing is required.





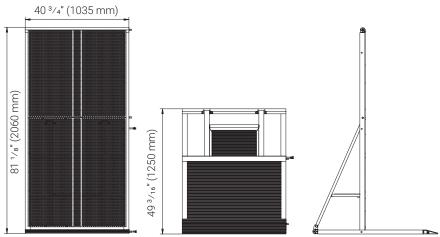
| Standard Half Module |   |
|----------------------|---|
| Code                 | TC CWB-BH   |
| Material             | Aluminum alloy EN AW-6082 T6  |
| Dimensions           | 20 <sup>3</sup> / <sub>8</sub> " (517.5 mm) wide x 49 <sup>3</sup> / <sub>16</sub> " (1250 mm) deep x 46 <sup>5</sup> / <sub>8</sub> " (1185 mm) tall |
| Weight               | 45.8 lbs. (20.8 kg)   |
| Connection kit       | Included  |



#### **Crowd Barriers, 200 Series**

All our standard height barriers can also be provided at double the height, over 81" tall, for event perimeter and special applications. As with the regular height barriers they also fold flat for storage and transportation and are designed to be compatible with the regular height barriers.





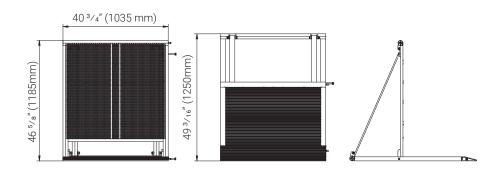
| Standard Module — 200 Series |  |
|------------------------------|--|
| Code                         | TC CWB-TB  |
| Material                     | Aluminum alloy EN AW-6082 T6   |
| Dimensions                   | 40 <sup>3</sup> / <sub>4</sub> " (1035 mm) wide x 49 <sup>3</sup> / <sub>16</sub> " (1250 mm) deep x 81 <sup>1</sup> / <sub>8</sub> " (2060 mm) tall |
| Weight                       | 114.4 lbs. (52 kg)   |
| Connection kit               | Included   |



#### **Cable Access Module**

The cable access module is similar to a standard barrier but includes a near 6" tall opening in the bottom of the barrier to allow cables or other items to pass through.



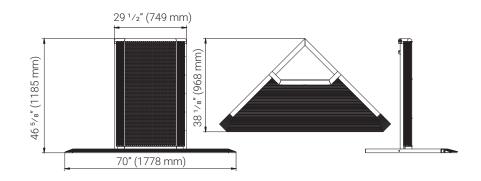


| Cable Access Module |  |  |
|---------------------|--|--|
| Code                | TC CWB-BC  |  |
| Material            | Aluminum alloy EN AW-6082 T6   |  |
| Dimensions          | 40 <sup>3</sup> / <sub>4</sub> " (1035 mm) wide x 49 <sup>3</sup> / <sub>16</sub> " (1250 mm) deep x 46 <sup>5</sup> / <sub>8</sub> " (1185 mm) tall |  |
| Weight              | 108.5 lbs. (49.3 kg)   |  |
| Connection kit      | Included   |  |



#### **Outside Corner 90° Module**

This barrier is designed to create a 90 degree corner with the event attendees on the outside, such as at the corner of a FOH area. The upper part disconnects from the lower section and will nest for reduced storage and transportation space.





| Outside Corner 90° Module |  |  |
|---------------------------|--|--|
| Code                      | TC CWB-OC90  |  |
| Material                  | Aluminum alloy EN AW-6082 T6   |  |
| Dimensions                | 29 ½" (749 mm) wide (internal) or 70" (1778 mm) wide (external) x 38 ½" (968 mm) deep x 46 ½" (1185 mm) tall |  |
| Weight                    | 66.9 lbs. (30.4 kg)  |  |
| Connection kit            | Included   |  |

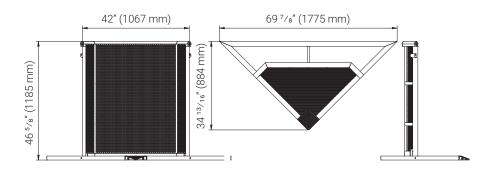


#### **Inside Corner 90° Module**

This barrier creates the opposite of the TC CWB-OC90, a 90° inside corner, used to create a crowd holding space.

As with the outside corner the upper part disconnects from the lower section and will nest for reduced storage and transportation space.





| Inside Corner 90° Module |  |  |
|--------------------------|--|--|
| Code                     | TC CWB-IC90  |  |
| Material                 | Aluminum Alloy EN AW-6082 T6   |  |
| Dimensions               | 42" (1067 mm) wide (internal) or 69 <sup>7</sup> / <sub>8</sub> " (1775 mm) wide (external) x 34 <sup>13</sup> / <sub>16</sub> " (884 mm) deep x 46 <sup>5</sup> / <sub>8</sub> " (1185 mm) tall |  |
| Weight                   | 60.5 lbs. (27.5 kg)  |  |
| Connection kit           | Included   |  |

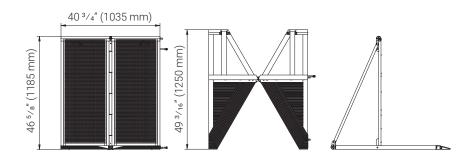


## Adjustable Corner Module +/- 60°

This module allows the user to create a variable angle of up to  $60^{\circ}$ , either internally or externally but still maintaining the standard module width of  $40^{3}$ /4" at zero degrees.

As with the standard barrier, it will also fold flat for storage and transportation.





| Adjustable corner module 0° l +60° l -60° |  |
|---|--|
| Code                                      | TC CWB-VC  |
| Material                                  | Aluminum Alloy EN AW-6082 T6   |
| Dimensions                                | 40 <sup>3</sup> / <sub>4</sub> " (1035 mm) wide x 49 <sup>3</sup> / <sub>16</sub> " (1250 mm) deep x 46 <sup>5</sup> / <sub>8</sub> " (1185 mm) tall |
| Weight                                    | 105.6 lbs. (48 kg)   |
| Connection kit                            | Included   |



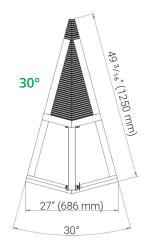




## Inside Corner Modules 30° & 22.5°

These modules provide an inside corner of either 30° or 22.5°.







| Inside Corner 30° Module |  |
|--------------------------|--|
| Code                     | TC CWB-IC30  |
| Material                 | Aluminum Alloy EN AW-6082 T6   |
| Dimensions               | 27" (686 mm) wide x 49 <sup>3</sup> / <sub>16</sub> " (1250 mm) deep x 46 <sup>5</sup> / <sub>8</sub> " (1185 mm) tall |
| Weight                   | 35.2 lbs. (16 kg)  |
| Connection kit           | Included   |

| Inside Corner 22.5° Module |   |
|----------------------------|---|
| Code                       | TC CWB-IC22G5   |
| Material                   | Aluminum Alloy EN AW-6082 T6  |
| Dimensions                 | 21°/16" (547 mm) wide x 49 ³/16" (1250 mm)<br>deep x 46 ⁵/8" (1185 mm) tall |
| Weight                     | 33 lbs. (15 kg)   |
| Connection kit             | Included  |



#### **Vario Light Module +/- 90°**

This double hinged corner does not utilize a floor plate but in return provides up to 90° of angle adjustability in either direction for maximum usage flexibility.

#### Vario Light with Cable Slot

Similar in design to the regular Vario Light this module includes a near 6" opening at the bottom to allow cable access.

# Vario Light Module with Center Hinge +/- 90°

This module takes a different approach to creating up to a 90° corner and utilizes a single center hinge.

| Vario Light Module +/- 90° |  |
|----------------------------|--|
| Code                       | TC CWB-VL  |
| Material                   | Aluminum Alloy EN AW-6082 T6   |
| Dimensions                 | 42 <sup>5</sup> / <sub>8</sub> " (1082 mm) wide x 2" (50 mm) deep x 46 <sup>7</sup> / <sub>16</sub> " (1179 mm) tall |
| Weight                     | 44 lbs. (20 kg)  |
| Connection kit             | Included   |

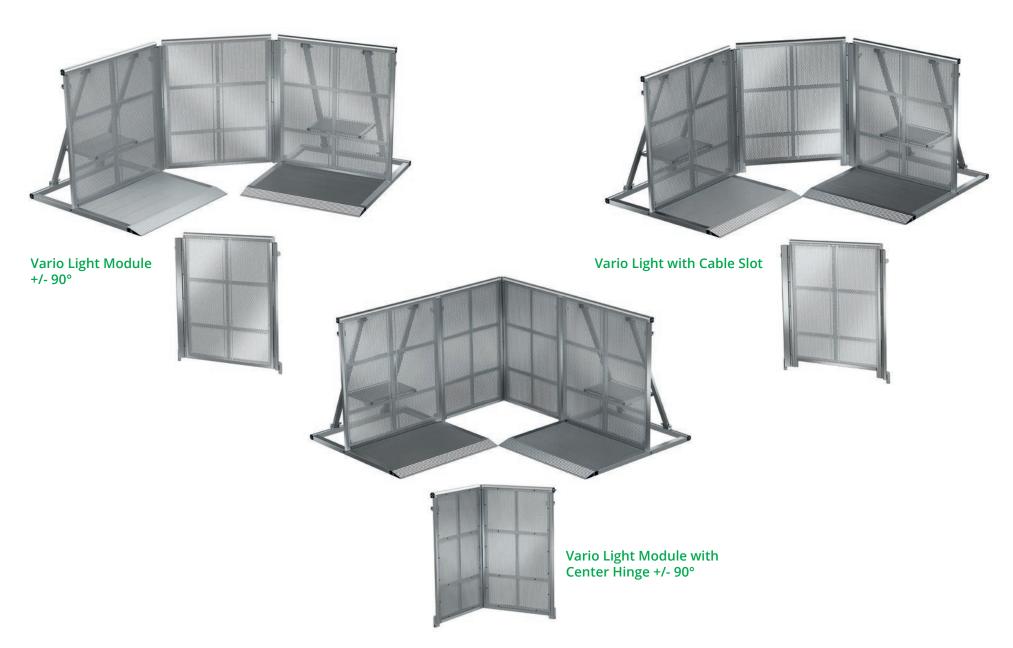
| Vario Light With Cable Slot |  |
|-----------------------------|--|
| Code                        | TC CWB-VLC   |
| Material                    | Aluminum Alloy EN AW-6082 T6   |
| Dimensions                  | 42 <sup>5</sup> / <sub>8</sub> " (1082 mm) wide x 2" (50 mm) deep x 46 <sup>7</sup> / <sub>16</sub> " (1179 mm) tall |
| Weight                      | 42 lbs. (19.1 kg)  |
| Connection kit              | Included   |

| Vario Light Module with Center Hinge +/- 90° |   |
|--|---|
| Code   | TC CWB-VLF  |
| Material                                     | Aluminum Alloy EN AW-6082 T6  |
| Dimensions                                   | $58^{1/2}$ " (1486 mm) wide x 2" (50 mm) deep x $46^{5/8}$ " (1185 mm) tall |
| Weight                                       | 51.5 lbs. (23.4 kg)   |
| Connection kit                               | Included  |



### Straight, Curved and Corner Sections





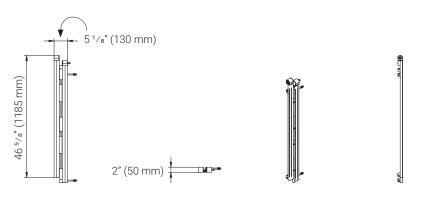


#### **Height Adjustable Adapter**

This adaptor can be bolted between barrier modules & allows up to  $3^{15}/_{6}$ " of vertical height adjustment and flexibility.







| Height Adjustable Adapter |   |
|---------------------------|---|
| Code                      | TC CWB-LHA  |
| Material                  | Aluminum Alloy EN AW-6082 T6                                |
| Dimensions                | 5 ½" (130 mm) wide x 2" (50 mm) deep x 46 ½" (1185 mm) tall |
| Weight                    | 9.5 lbs. (4.3 kg)   |
| Connection kit            | Included  |





#### **T-Corner Module**

A two part module that allows a barrier to be connected perpendicular to another continuous barrier at 90°.

| T-Corner Module |   |
|-----------------|---|
| Code            | TC CWB-T90  |
| Material        | Aluminum Alloy EN AW-6082 T6  |
| Dimensions      | 34 <sup>1</sup> / <sub>16</sub> " (865 mm) wide x 2" (50 mm) deep x 46 <sup>5</sup> / <sub>8</sub> " (1185 mm) tall |
| Weight          | 40 lbs. (18.2 kg)   |
| Connection kit  | Included  |





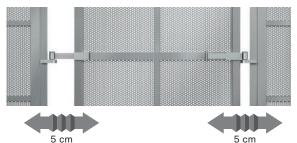


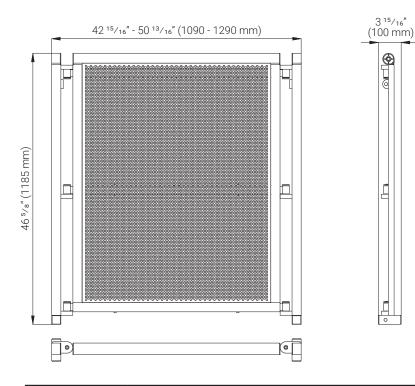


# Adjustable Compensating Corner

This module, that does not feature a floorplate, allows the user to create up to a 90° corner, while also allowing up to 4" of width adjustment to help fill or work around unexpected obstacles.







| Adjustable Compensating Corner |   |
|--------------------------------|---|
| Code                           | TC CWB-VLP  |
| Material                       | Aluminum Alloy EN AW-6082 T6  |
| Dimensions                     | 42 <sup>15</sup> / <sub>16</sub> " to 50 <sup>13</sup> / <sub>16</sub> " (1090 to 1290 mm) wide x 3 <sup>15</sup> / <sub>16</sub> " (100 mm) deep x 46 <sup>5</sup> / <sub>8</sub> " (1185 mm) tall |
| Weight                         | 38.5 lbs. (17.5 kg)   |
| Connection kit                 | Included  |



#### **Curved Barrier**

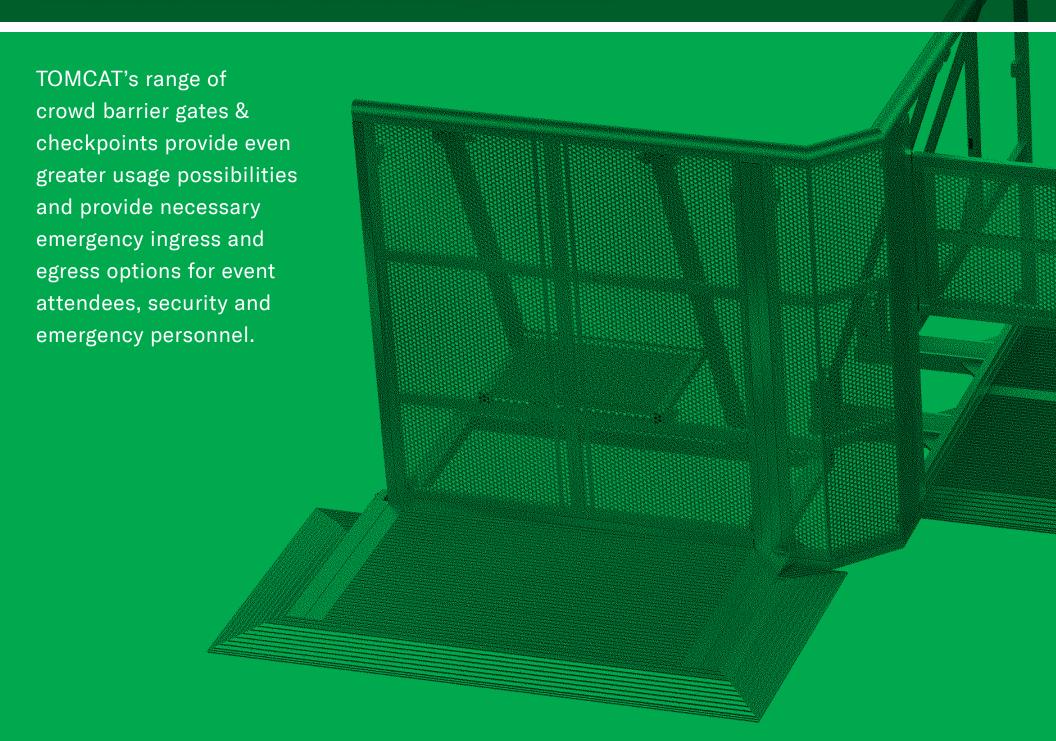
TOMCAT's curved barrier adaptors can allow the user to create a radiused barrier of any size by adding in an additional section of barrier between standard modules.





In these images we can see a 3.5° angle barrier adaptor. Please contact TOMCAT for design support for other angles and designs.

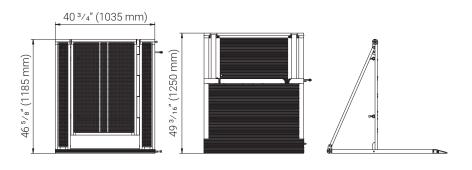
### **Gates and Checkpoints**





### **Gate Access & Cable Slot Module**

The gate access and cable slot module provides a locking gate to allow a single person to safely pass through the barrier in either direction. In addition it includes a near 6" opening at the bottom to allow cable access if needed, which when used in conjunction with the gate feature allows easy cable addition at any time without having to reconfigure the barrier.



| Gate Access & Cable Slot Module |  |  |
|---------------------------------|--|--|
| Code                            | TC CWB-DC  |  |
| Material                        | Aluminum Alloy EN AW-6082 T6   |  |
| Dimensions                      | 40 <sup>3</sup> / <sub>4</sub> " (1035 mm) wide x 49 <sup>3</sup> / <sub>16</sub> " (1250 mm) deep x 46 <sup>5</sup> / <sub>8</sub> " (1185 mm) tall |  |
| Weight                          | 99 lbs. (45 kg)  |  |
| Connection kit                  | Included   |  |











### **Emergency Gate Module**

The emergency gate module provides a double wide, 45 ¼" opening for rapid ingress or egress and to allow emergency services easy access with a gurney, etc.





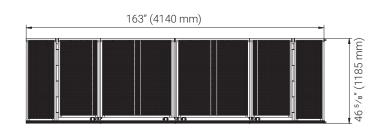
| Emergency Gate Module |   |  |
|-----------------------|---|--|
| Code                  | TC CWB-EG   |  |
| Material              | Aluminum Alloy EN AW-6082 T6  |  |
| Dimensions            | 81 <sup>1</sup> / <sub>2</sub> " (2070 mm) wide x 49 <sup>3</sup> / <sub>16</sub> " (1250mm) deep x 46 <sup>5</sup> / <sub>8</sub> " (1185 mm) tall |  |
| Weight                | 222 lbs. (100.8 kg)   |  |
| Connection kit        | Included  |  |





### **Truck Gate Access Module**

This module provides a 128" wide opening large enough to allow vehicles such as trucks or ambulances to pass through the barrier when required.





| Truck Gate Access Module |   |
|--------------------------|---|
| Code                     | TC CWB-TG   |
| Material                 | Aluminum Alloy EN AW-6082 T6  |
| Dimensions               | 163" (4140 mm) wide x 493/16" (1250mm) deep x 465/8" (1185 mm) tall |
| Weight                   | 484 lbs. (220 kg)   |
| Connection kit           | Included  |





### **Single Gate Access Module**


This module allows single person access through double hinged gates but still folds flat for ease of transportation and storage.



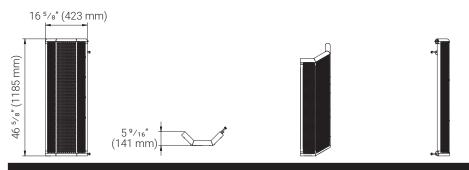
# 90° Compensator

This compensator module provides a 90° corner within a small footprint in order to allow gate access module to standard barrier module connection and gate access module to gate access module connection when used in pairs.





| Single Gate Access Module |   |  |
|---------------------------|---|--|
| Code                      | TC CWB-SGA  |  |
| Material                  | Aluminum Alloy EN AW-6082 T6  |  |
| Dimensions                | 43 <sup>5</sup> / <sub>16</sub> " (1100 mm) wide x 52 <sup>1</sup> / <sub>16</sub> " (1323 mm) deep x 46 <sup>5</sup> / <sub>8</sub> " (1185 mm) tall |  |
| Weight                    | 126.7 lbs. (57.6 kg)  |  |
| Connection kit            | Included  |  |



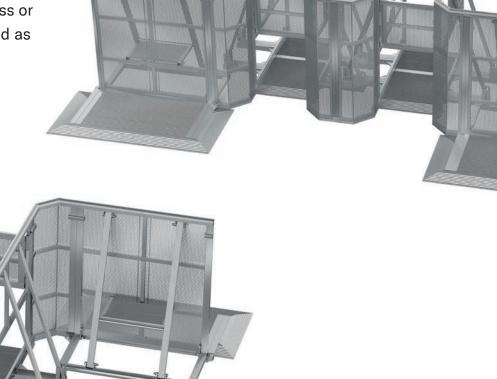
| 90° Compensator |   |
|-----------------|---|
| Code            | TC CWB-90C  |
| Material        | Aluminum Alloy EN AW-6082 T6  |
| Dimensions      | 16 5/8" (423 mm) wide x 59/16" (141 mm) deep x 46 5/8" (1185 mm) tall |
| Weight          | 17.8 lbs. (8.1 kg)  |
| Connection kit  | Included  |





Two Entrance Checkpoint Assembly Example

This combination of modules provides two ingress or egress points for attendees and can be replicated as needed for additional access provision.







# **Tunnel Checkpoint Assembly Example**

This technology focused checkpoint assembly provides an example of the design possibilities available through the use of a combination of TOMCAT's standard crowd barrier modules and their respective accessories.





### Gates and Checkpoints





TC CWBT-RT
Polycarbonate Roof Module



TC CWBT-R Front Edge Ramp



TC CWB-RL Left Edge Ramp



TC CWBT-TB Polycarbonate Side Module



TC CWB-RR Right Edge Ramp



TC CWBT-BKT Camera Bracket



TC CWB-SC Barrier Shelf

### Carts

TOMCAT's wide range of cart designs provide a number of different solutions to safely store and transport the complete range of barriers.

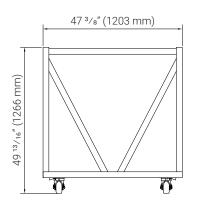


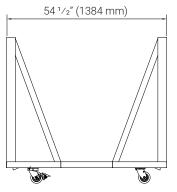


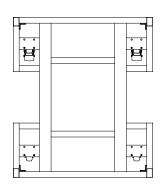


#### **Fixed Cart**

Our most popular and cost effective cart will comfortably store 10 standard barriers horizontally when folded, will stack two high, includes two locking castors and will pack two wide across a truck.







| Fixed Cart for 10 Barriers, Horizontal Storage |   |
|--|---|
| Code   | TC CWB-CARTUS   |
| Material                                       | Aluminum Alloy EN AW-6061 T6  |
| Dimensions                                     | 47 <sup>3</sup> / <sub>8</sub> " (1203 mm) wide x 54 <sup>1</sup> / <sub>2</sub> " (1384 mm) deep x 49 <sup>13</sup> / <sub>16</sub> " (1266 mm) tall |
| Weight   | 134 lbs. (61 kg) unloaded   |



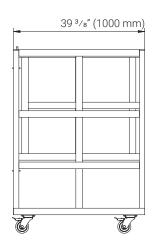


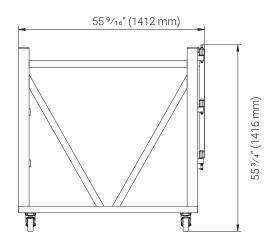




#### **Gated Cart**

This cart allows 10 standard barriers to be stored vertically when folded. It can also be stacked two high, includes two locking castors and will pack two wide across a truck. A hinging gate on one side secures the barriers.





| Gated Cart for 10 Barriers, Vertical Storage |  |
|--|--|
| Code   | TC CWB-CARTVUS   |
| Material                                     | Aluminum Alloy EN AW-6061 T6   |
| Dimensions                                   | 39 <sup>3</sup> / <sub>8</sub> " (1000 mm) wide x 55 <sup>9</sup> / <sub>16</sub> " (1412 mm) deep x 55 <sup>3</sup> / <sub>4</sub> " (1416 mm) tall |
| Weight                                       | 139 lbs. (63 kg) unloaded  |

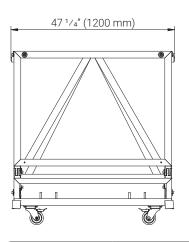


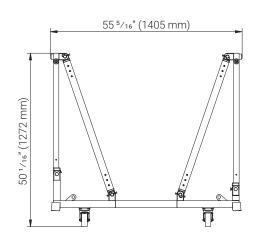




### **Folding Cart**

This cart will also allow 10 standard barriers to be stored horizontally, and has the same features as the fixed cart, however as the name suggests its ingenious design allows it to fold down to under 18" in height when not in use in order to reduce storage space.





| Folding Cart for 10 Barriers, Horizontal Storage |   |
|--|---|
| Code   | TC CWB-CARTFUS  |
| Material   | Aluminum Alloy EN AW-6061 T6  |
| Dimensions                                       | 47 <sup>1</sup> / <sub>4</sub> " (1200 mm) wide x 55 <sup>5</sup> / <sub>16</sub> " (1405 mm) deep x 50 <sup>1</sup> / <sub>16</sub> " (1272 mm) tall |
| Weight   | 236 lbs. (107 kg) unloaded  |



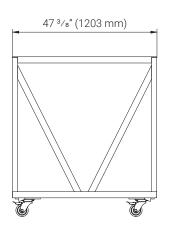


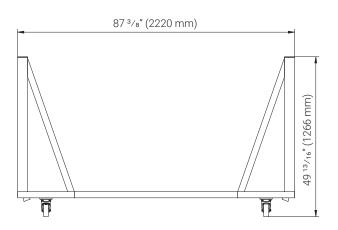




#### **200 Series Cart**

Featuring the same features as our regular fixed cart this model is designed to support 10 of the larger 200 Series barriers that are double the height.





| Fixed Cart for 10 200 Series Barriers, Horizontal Storage |   |
|---|---|
| Code  | TC CWB-CARTTFUS   |
| Material  | Aluminum Alloy EN AW-6061 T6  |
| Dimensions  | 47 <sup>3</sup> / <sub>8</sub> " (1203 mm) wide x 87 <sup>3</sup> / <sub>8</sub> " (2220 mm) deep x 49 <sup>13</sup> / <sub>16</sub> " (1266 mm) tall |
| Weight  | 236 lbs. (107 kg) unloaded  |



















